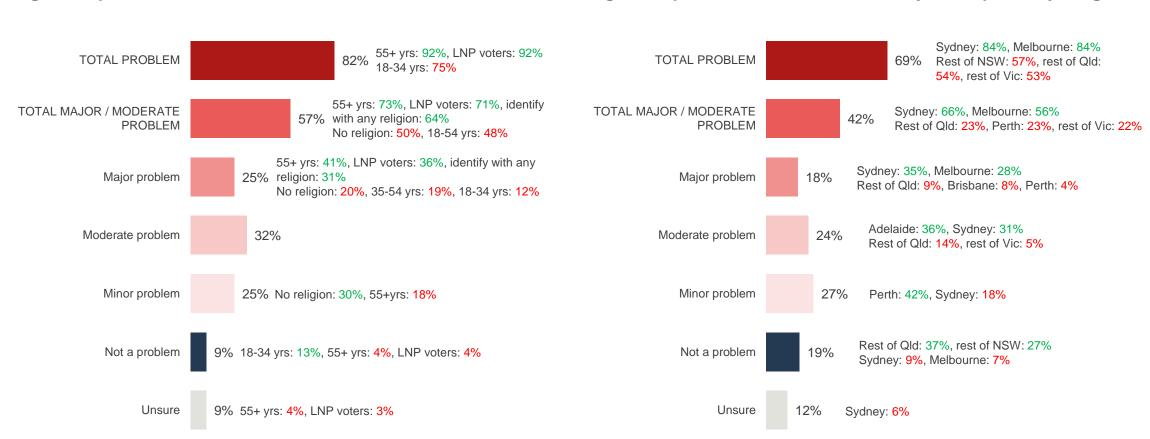
True Issues[®] Special Release: Australian views about antisemitism

February 2025

Majority see antisemitism as a problem in Australia – and particularly in Sydney and Melbourne



Degree of problem of antisemitism in your capital city / region



Degree of problem of antisemitism in Australia overall

Significantly higher / lower than the national total at the 95% confidence interval.

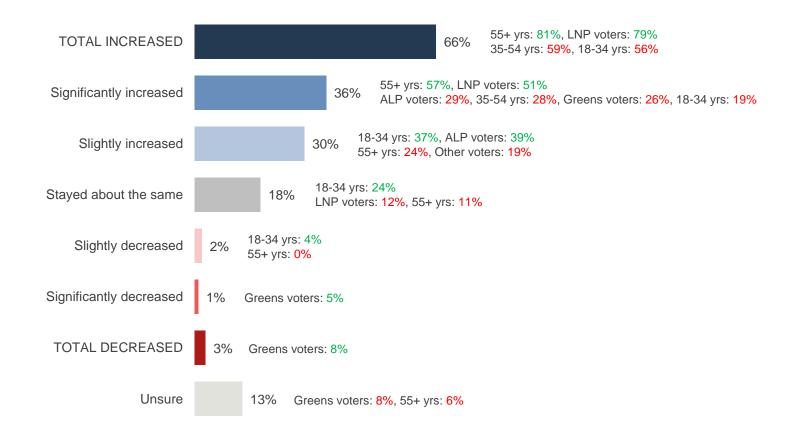
Q. Now about the issue of antisemitism, that is, hostility to, or prejudice against Jewish people. How much of a problem do you think antisemitism is in...? Base: Australian adults (n=1,000)

JWS Research - True Issues 37 - Special Release: Australian views about antisemitism - February 2025

Two thirds think antisemitism in Australia increased, one in three significantly, during recent Israel-Hamas conflict



Perceptions of change in antisemitism in Australia since start of recent Israel-Hamas conflict in October 2023

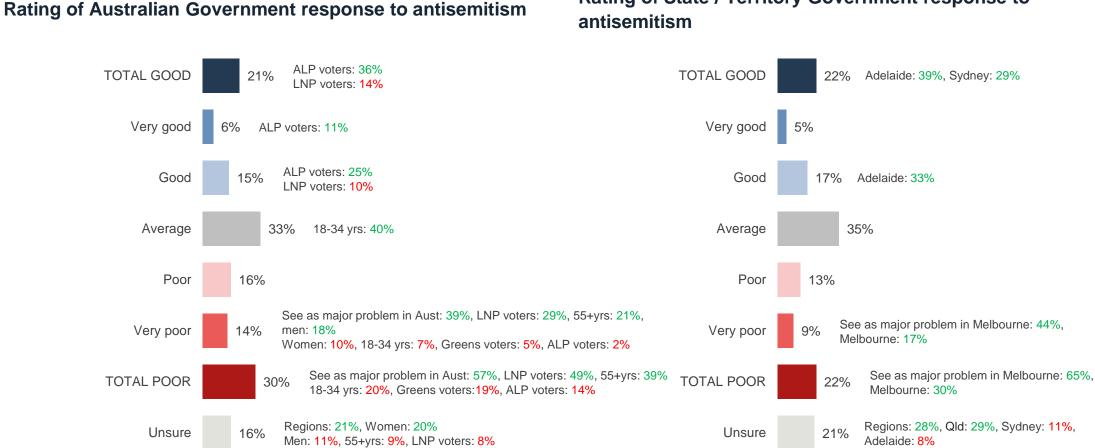


Significantly higher / lower than the national total at the 95% confidence interval.

Q. Since the start of the recent Israel-Hamas conflict in October 2023, do you think antisemitism in Australia has...? Base: Australian adults (n=1,000)

JWS Research - True Issues 37 - Special Release: Australian views about antisemitism - February 2025

Majority see Australian Govt response as average to poor, Melbourne more critical than Sydney of State Govt response



Rating of State / Territory Government response to

Significantly higher / lower than the national total at the 95% confidence interval.

Q. How would you rate the performance of each of the following in responding to the issue of antisemitism? Base: Australian adults (n=1,000)

JWS Research – True Issues 37 – Special Release: Australian views about antisemitism – February 2025

RESEARCH

Survey methodology



NATIONAL ONLINE SURVEY

n=1,000 Australian adults

- Conducted Friday 31st January Tuesday 4th February 2025.
- Sample quotas on age, gender and location with postsurvey weighting to actual age / gender / location proportions from Census data.
- Maximum margin of error on n=1,000 is +/-3.1% at the 95% confidence level.
- Differences of +/-1% for net scores are due to rounding.

The research was conducted in compliance with AS-ISO 20252.

JWS RESEARCH

There are over 27 million people in Australia...

Find out what they're thinking.

Contact us 03 8685 8555 X **Follow us** @JWSResearch

11411

John Scales Founder jscales@jwsresearch.com

Katrina Cox Director of Client Services kcox@jwsresearch.com Mark Zuker Managing Director mzuker@jwsresearch.com

Jessica Lai Senior Research Director jlai@jwsresearch.com

Tom Cameron Business Development Manager tcameron@jwsresearch.com

jwsresearch.com +61 3 8685 8555